Schools Financial Benchmarking

Benchmarking charts

Show grouping: Total expenditure

Show value: Absolute total

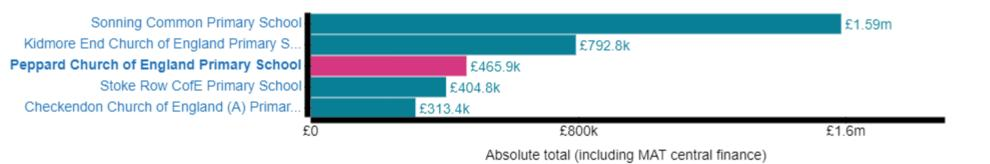
Trust finance: Include share of trust finance

The data below is from the latest year available. For maintained schools this is 2022 - 2023, academies from 2021 / 2022

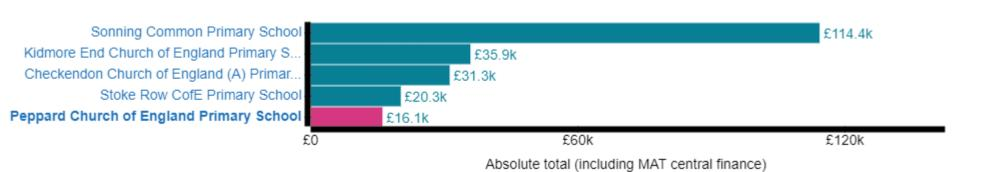
Total expenditure



Staff total



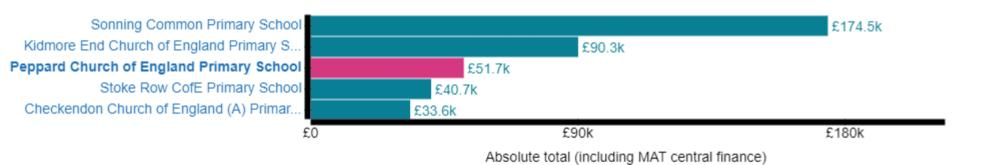
Premises total




Occupation total



Supplies and services total



Interest charges for loans and banking



Community expenditure total



Special facilities total

